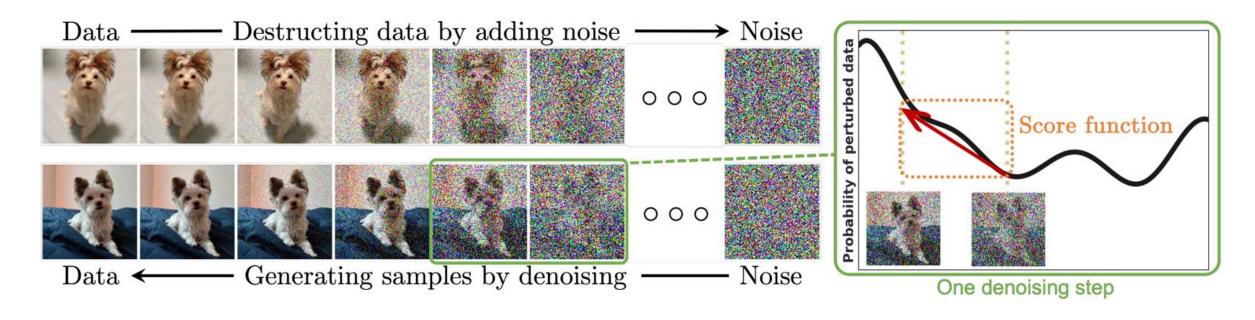
# Generative Al for Medical Device Design

Kristi Bartlett, PhD
Assistant Professor of Product Design
College of Design
University of Kentucky



### How does image generative AI work?



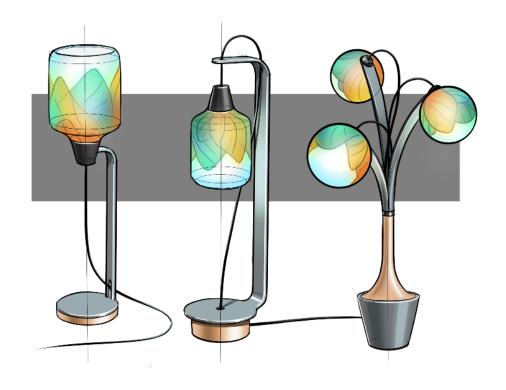
"Diffusion models smoothly perturb data by adding noise, then reverse this process to generate new data from noise. Each denoising step in the reverse process typically requires estimating the score function...which is a gradient pointing to the directions of data with higher likelihood and less noise."

## How can Al be used in product design?

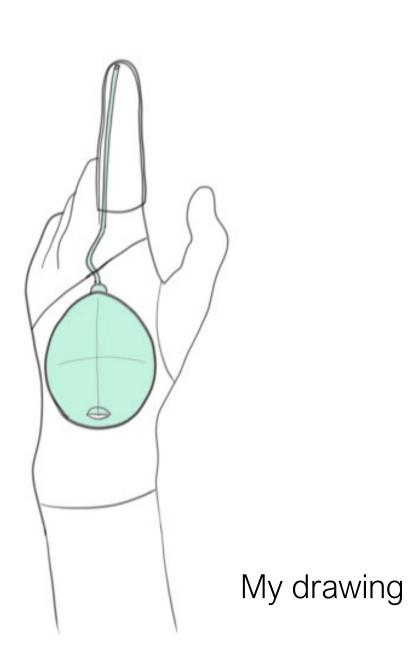
Midjourney V3 Output for Inspiration



Product Designer's Illustration



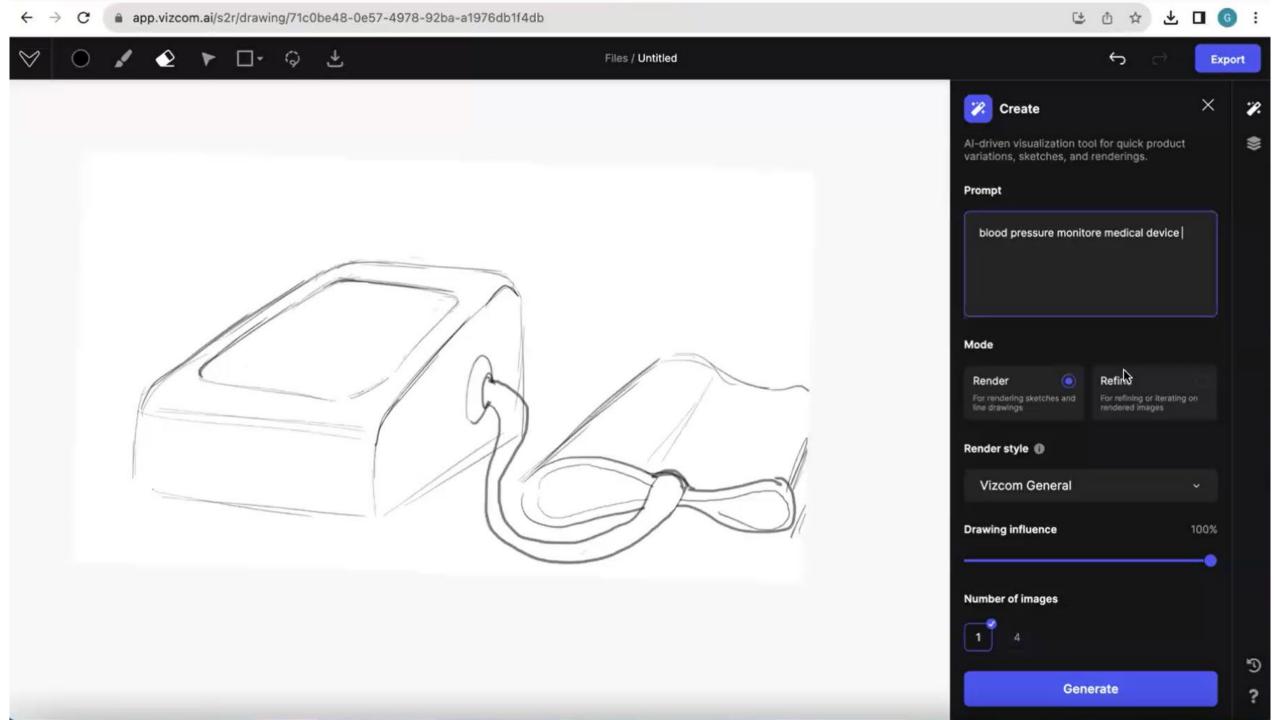
Images courtesy of Caterina Rizzoni of Kaleidoscope





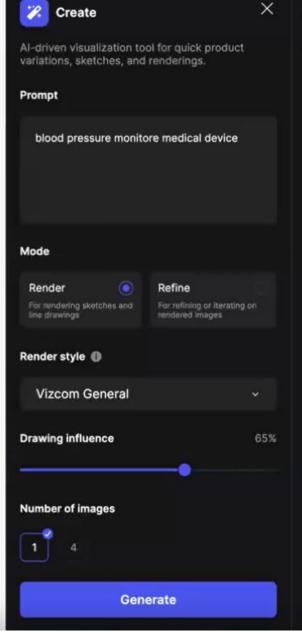
#### What is Vizcom?

- Al tool created specifically for product designers
- Allows drawing-based inputs
- Vizcom donated 10 free Pro licenses for this study
- Free version also available





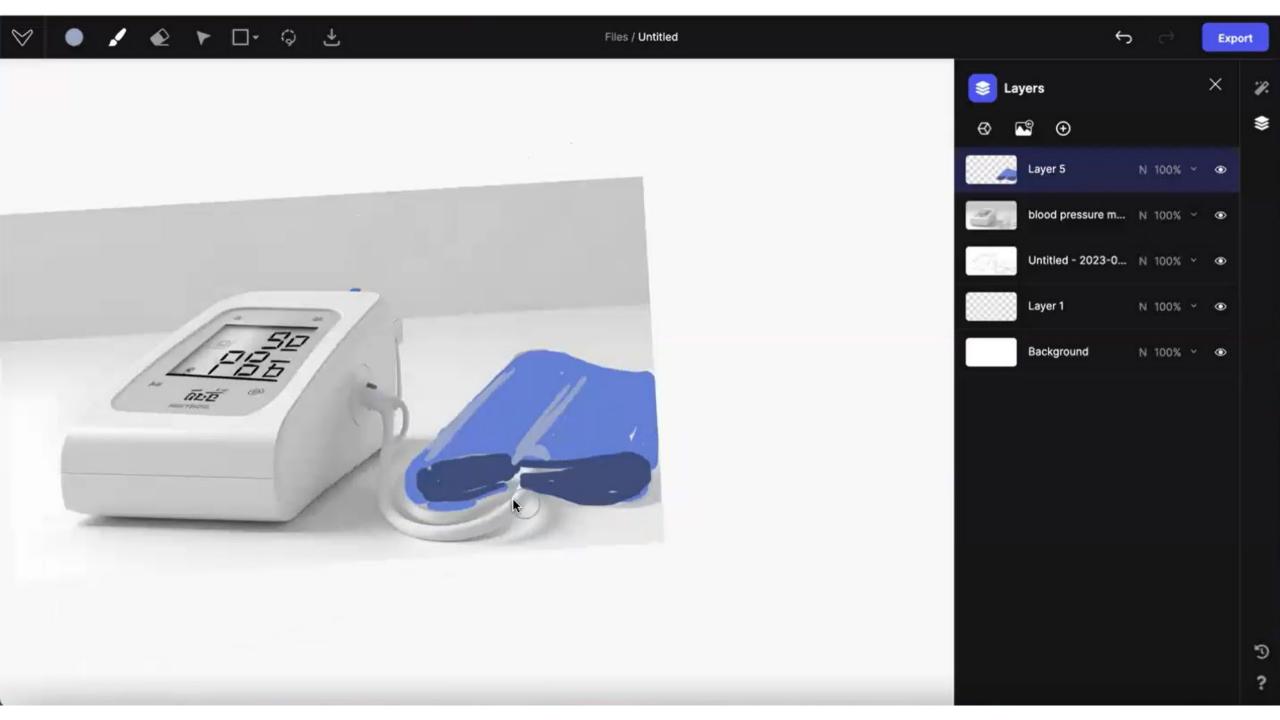








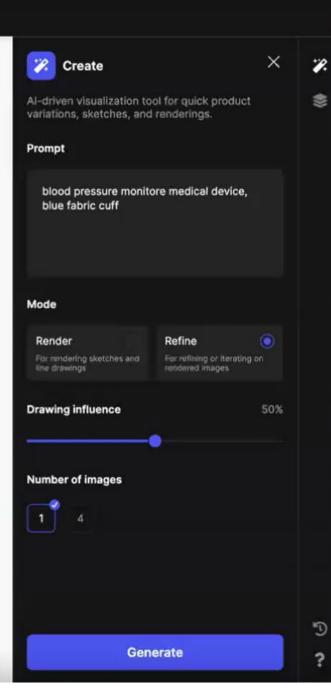










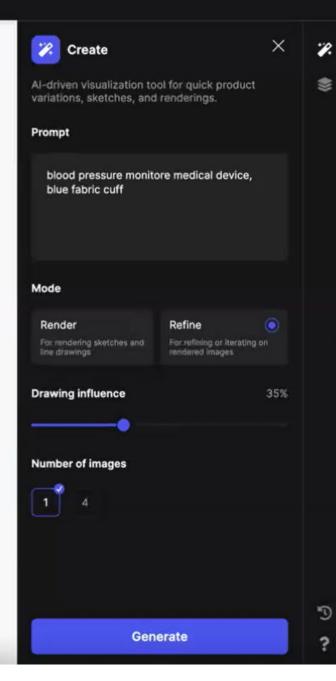






Confirm

Cancel



#### **Educational Context**

- Collaborative course:
  - Capstone course for biomedical engineering students (BME 420 taught by Dr. Davis Ferriell)
  - 3<sup>rd</sup> year studio course for product design students
- Student teams identify unmet clinical needs and design solutions

9 Teams

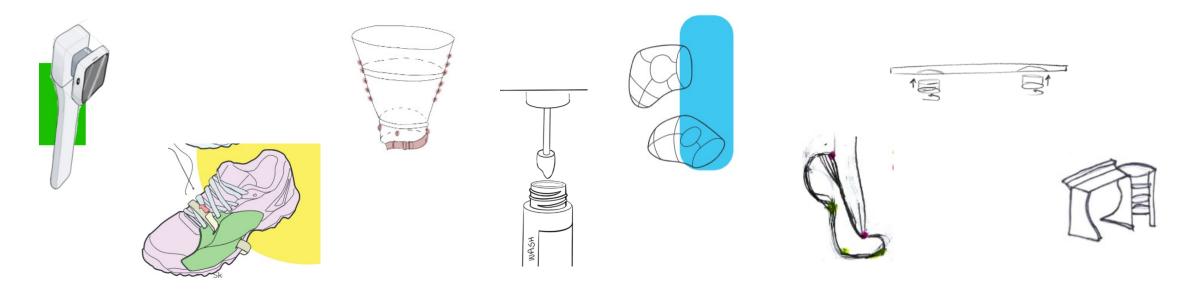
1 Product
Design Student

4 Biomedical
Engineering Students

Physician Collaborator
from UK Healthcare

## How we are using Vizcom in the course

- Brainstorming and concept generation phase
- Design students will brainstorm many ideas through sketching and low-fidelity prototyping
- Sketching is a way to work out details and communicate design ideas to others



#### Research Questions


- Does Vizcom help the students develop concepts more quickly?
- Does Vizcom help the product design students communicate their ideas more clearly to their engineering teammates and clinical stakeholders?



?













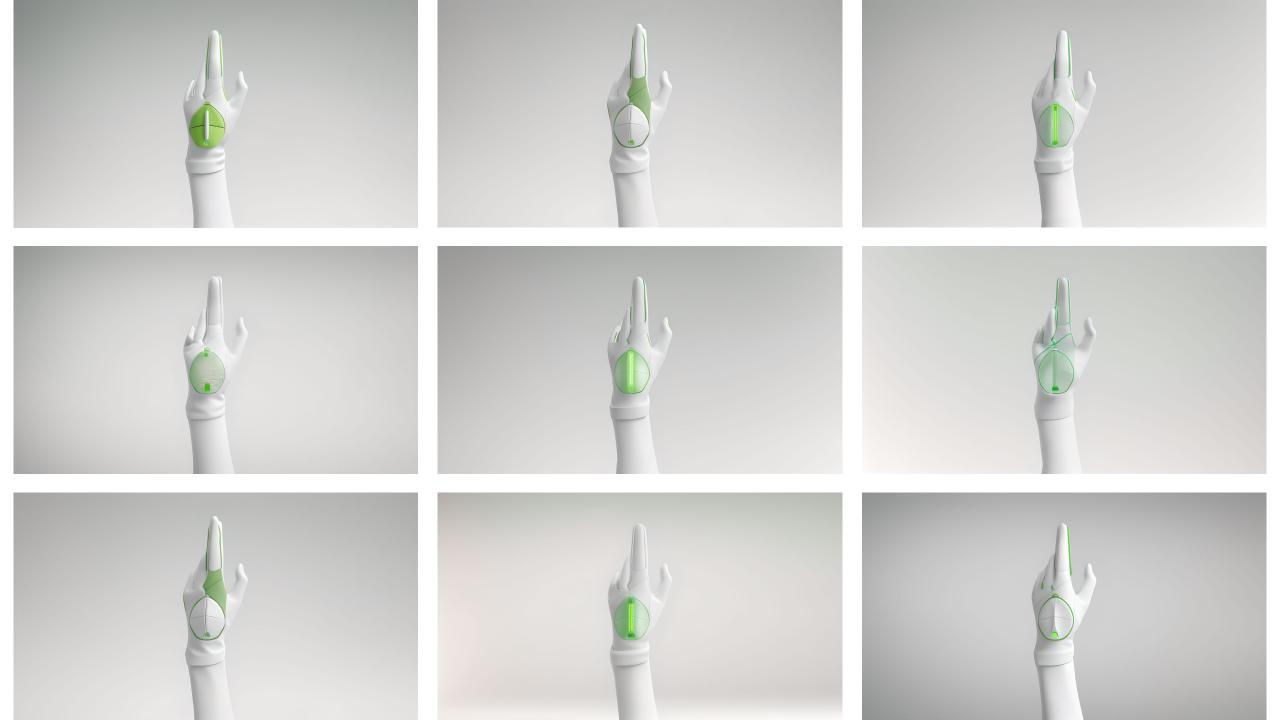


?



#### Research Questions Continued

- Does Vizcom help the students broaden their thinking and come up with ideas they would not have thought of otherwise?
- Does Vizcom play any sort of negative role, for example, causing students to rush ahead without thinking through alternatives and miss out on a better design direction?



#### Data Collection Methods

Each product design student must create illustrations of 5 – 10 medical device concepts based on their team's identified need statements.

- How many of the illustrations can be successfully enhanced by incorporating Vizcom?
- How many of the concepts illustrated with Vizcom will be further iterated on? (vs. missing out on alternatives)
- Compare student work that uses Vizcom vs. students' baseline sketching level without it

#### Ethical Concerns

- Theft from artists and photographers whose work is used in training datasets without permission or compensation
- Poor wages and working conditions for annotators
- Outputs can be biased and reproduce stereotypes when depicting humans
- Al itself can be copying

## Example of Al Copying



Image generated by Stable Diffusion



Image found in LAION-Aesthetics v2 6+ dataset

## Concluding Questions

How can Al facilitate better collaboration among interdisciplinary design teams for the purposes of innovation?

Dr. Kristi Bartlett (Product Design): kristibartlett@uky.edu

Dr. Davis Ferriell (Biomedical Engineering): davis.ferriell@uky.edu